

Diagnosing, Staging, and Treating Chronic Kidney Disease in Dogs and Cats

Chronic kidney disease (CKD) is diagnosed based on evaluation of all available clinical and diagnostic information in a stable patient. Following diagnosis of CKD, the IRIS Board recommends using serum creatinine or SDMA (ideally both) to stage CKD with substaging based on assessment of arterial blood pressure and proteinuria.

Step 1: Diagnose CKD

Clinical signs and physical examination findings worsen with increasing severity of kidney disease

Clinical presentation

Consider age, sex, breed predispositions, and relevant historical information, including medication history, toxin/toxicant exposure, and diet.

Can be subclinical in early stage CKD. Signs may include polyuria, polydipsia, weight loss, decreased appetite, lethargy, dehydration, vomiting, and bad breath.

Physical examination findings

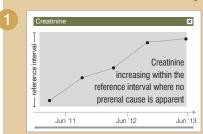
Can be normal in early stage CKD. Findings may include palpable kidney abnormalities, evidence of weight loss, dehydration, pale mucous membranes, uremic ulcers, evidence of hypertension, i.e., retinal hemorrhages/detachment.

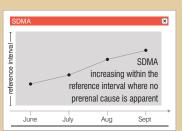
To diagnose Stage 1 and early Stage 2 CKD

OR

To diagnose more advanced CKD (late Stage 2-4)

One or more of these diagnostic findings:





Persistent increased SDMA* >14 μg/dL

3 Abnormal kidney imaging





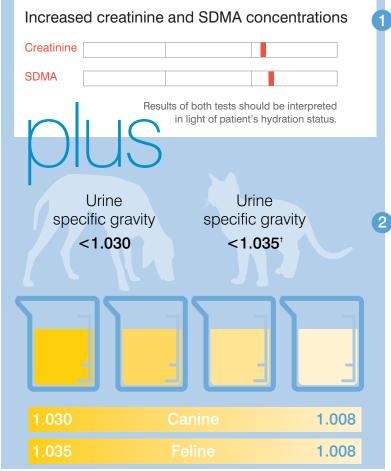
Persistent renal proteinuria
UPC > 0.5 in dogs; UPC > 0.4 in cats

0.6 0.7 1.0

Sept '15 Oct '15 Nov '15

Urine protein to creatinine (UPC) ratio

Both of these diagnostic findings:



See www.iris-kidney.com for more detailed staging, therapeutic, and management guidelines.

[†]Note that some cats can produce hypersthenuric urine in the face of renal azotemia.

Step 2: Stage CKD

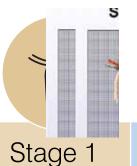
| • | | S | ge 1 Stage 1 | Stage II Stage II | Stage IV |
|---|-------------------|--|--|-----------------------------|--------------------------------------|
| | | | <1.6* | 1.6 to 2.8 2.9 to 5.1 | |
| | | Stage 1 | Stage 2 | Stage 3 | Stage 4 |
| | | No azotemia (Normal creatinine) | Mild azotemia (Normal or mildly elevated creatinine) | Moderate azotemia | Severe azotemia |
| Creatinine in Stage based on stable creatinine | n mg/dL Canine | Less than 1 . 4 (125 μmol/L) | 1.4-2.8 (125-250 µmol/L) | 2.9-5.0 (251-440 µmol/L) | Greater than 5.0 (440 μ mol/L) |
| | Feline | Less than 1.6 (140 μ mol/L) | 1.6-2.8 (140-250 µmol/L) | 2.9-5.0 (251-440 µmol/L) | Greater than 5.0 (440 μ mol/L) |
| Stage based on stable SDMA | /dL Canine | Less than 18 | 18–35 | 36–54 | Greater than 54 |
| | Feline | Less than 18 | 18–25 | 26–38 | Greater than |
| UPC ratio Substage based on proteinuria | Canine | Nonproteinuric <0.2 Borderline proteinuric 0.2-0.5 Proteinuric >0.5 | | | |
| | Feline | Nonproteinuric <0.2 Borderline proteinuric 0.2-0.4 Proteinuric >0.4 | | | |
| Systolic blood pressure in mm Hg Substage based on | | Normotensive <140 Prehypertensive 140–159 Hypertensive 160–179 Severely hypertensive ≥180 | | | |
| blood pressure | | Ji | | | |

Note: In the case of staging discrepancy between creatinine and SDMA, consider patient muscle mass and retesting both in 2–4 weeks. If values are persistently discordant, consider assigning the patient to the higher stage.

*SDMA = IDEXX SDMA® Test

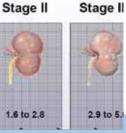
See www.iris-kidney.com for more detailed staging, therapeutic, and management guidelines.

Step 3: Treat CKD

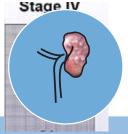


ge 1 Stage 1

Stage 2



Stage 3



Stage 4

Treatment recommendations

Use nephrotoxic drugs with caution

Correct prerenal and postrenal abnormalities

Fresh water available at all times

Monitor trends in creatinine and SDMA to document stability or progression

Investigate for and treat underlying disease and/or complications

Treat hypertension if systolic blood pressure persistently >160 or evidence of end-organ damage

Treat persistent proteinuria with renal therapeutic diet and medication (UPC >0.5 in dogs; UPC >0.4 in cats)

Keep phosphorus <4.6 mg/dL (<1.5 mmol/L)

If required, use renal therapeutic diet plus phosphate binder Same as Stage 1

Renal therapeutic diet

Treat hypokalemia in cats

Same as Stage 2

Keep phosphorus <5.0 mg/dL (<1.6 mmol/L)

Treat metabolic acidosis

Consider treatment of anemia

Treat vomiting, inappetence, and nausea

Increased enteral or subcutaneous fluids may be required to maintain hydration

Consider calcitriol therapy in dogs

Same as Stage 3

Keep phosphorus <6.0 mg/dL (<1.9 mmol/L)

Consider feeding tube for nutritional and hydration support and ease of medicating

